UNITED STATES SECURITIES AND EXCHANGE COMMISSION

Washington, D.C. 20549

FORM 8-K

CURRENT REPORT

Pursuant to Section 13 or 15(d) of The Securities Exchange Act of 1934

Date of Report (Date of earliest event reported): October 25, 2024

PORTLAND GENERAL ELECTRIC COMPANY (Exact name of registrant as specified in its charter)

Oregon

001-5532-99

93-0256820

of incorporation)	(Commission File Number)	(I.K.S. Employer Identification No.)
	121 SW Salmon Street, Portland, Oregon 97204 (Address of principal executive offices, including zip code)	
Reg	istrant's telephone number, including area code: (503) 46	4-8000
Check the appropriate box below if the Form 8-K filing is intended to simultaneously	satisfy the filing obligation of the registrant under any of the	following provisions:
$\ \square$ Written communications pursuant to Rule 425 under the Securities Act (17 CFR 2	230.425)	
$\ \square$ Soliciting material pursuant to Rule 14a-12 under the Exchange Act (17 CFR 240	.14a-12)	
☐ Pre-commencement communications pursuant to Rule 14d-2(b) under the Exchan	ge Act (17 CFR 240.14d-2(b))	
$\hfill \Box$ Pre-commencement communications pursuant to Rule 13e-4(c) under the Exchan	ge Act (17 CFR 240.13e-4(c))	
	Securities registered pursuant to Section 12(b) of the Act:	
(Title of class) Common Stock, no par value	(Trading Symbol) POR	(Name of exchange on which registered) New York Stock Exchange
Indicate by check mark whether the registrant is an emerging growth company as define	ned in Rule 405 of the Securities Act of 1933 or Rule 12b-2	of the Securities Exchange Act of 1934.
Emerging growth company \square		
If an emerging growth company, indicate by check mark if the registrant has elected not the Exchange Act. []	ot to use the extended transition period for complying with an	ny new or revised financial accounting standards provided pursuant to Section 13(a) or

Item 2.02 Results of Operations and Financial Condition.

The following information is furnished pursuant to Item 2.02.

On October 25, 2024, Portland General Electric Company (the Company) issued a press release announcing its financial results for the three and nine months ended September 30, 2024. The press release is furnished herewith as Exhibit 99.1 to this Report.

Item 7.01 Regulation FD Disclosure.

The following information is furnished pursuant to Item 7.01.

At 11:00 a.m. ET on Friday, October 25, 2024, the Company will hold its quarterly earnings call and webcast, and will use a slide presentation in conjunction with the earnings call. A copy of the slide presentation is furnished herewith as Exhibit 99.2 to this Report.

Item 9.01 Financial Statements and Exhibits.

(d)	Exhibits.
99.1	Third Quarter Financial Results Press Release Issued by Portland General Electric Company dated October 25, 2024.
99.2	Portland General Electric Company Third Quarter 2024 Slides dated October 25, 2024.
104	Cover page information from Portland General Electric Company's Current Report on Form 8-K filed October 25, 2024, formatted in iXBRL (Inline Extensible Business Reporting Language).

SIGNATURE

Pursuant to the requirements of the Securities Exchange Act of 1934, the registrant has duly caused this report to be signed on its behalf by the undersigned thereunto duly authorized.

PORTLAND GENERAL ELECTRIC COMPANY
(Registrant)

/s/ Joseph R. Trpik
Joseph R. Trpik

Date: October 25, 2024 By: /s/ Joseph R. Trpik

Joseph R. Trpik

Senior Vice President, Finance
and Chief Financial Officer



Exhibit 99.1 Portland General Electric One World Trade Center 121 S.W. Salmon Street Portland, Oregon 97204

News Release

Investor Contact:

Investor Relations

Phone: 503-464-8073

Nick White

ortland General Electric

October 25, 2024

Media Contact: Drew Hanson

Corporate Communications Phone: 503-464-2067

Portland General Electric Announces Third Ouarter 2024 Results

- Third quarter results reflect improved power cost conditions and continued robust demand growth from high-tech and data center customers
- Narrowing 2024 adjusted earnings guidance from \$2.98 to \$3.18 to a revised range of between \$3.08 and \$3.18 per diluted share to reflect year-to-date performance

PORTLAND, Ore. -- Portland General Electric Company (NYSE: POR) today reported net income based on generally accepted accounting principles (GAAP) of \$94 million, or \$0.90 per diluted share, for the third quarter of 2024. This compares with GAAP net income of \$47 million, or \$0.46 per diluted share, for the third quarter of 2023.

"Our focus on operational excellence, as well as improved power cost conditions across the West, underpin our solid third quarter results," said Maria Pope, PGE President and CEO. "We are making meaningful progress in our ongoing RFP to secure the next generation of reliable, clean and cost-effective resources that will support customer growth and advance our shared decarbonization goals.

Third Quarter 2024 Compared to Third Quarter 2023

Total revenues increased due to demand growth from semiconductor manufacturing and technology infrastructure customers, increased wholesale revenues and recovery of capital, operating and power costs. Total revenues were partially offset by lower residential and commercial usage primarily driven by weather. Purchased power and fuel expense decreased slightly due to decreased prices for purchased power. Operating and administrative expenses increased due to higher generation and network maintenance, service restoration work, wages and benefits, and from an earnings test deferral release related to the January 2024 storm and damage deferral. Depreciation and amortization expense and interest expense increased due to ongoing capital investment.

Company Updates

2023 All-source Request for Proposal Update

As previously announced, PGE filed a request for acknowledgement of the final shortlist of bidders for the 2023 All-source RFP to the Public Utility Commission of Oregon (OPUC) on September 17, 2024. The final shortlist is ranked in two groups, which represent the projects recommended for regulatory acknowledgement, and are made up of both renewables and non-emitting capacity.

The proposals for renewable resources provide various combinations of solar and battery storage options that include power purchase agreements (PPA) along with Company-owned resources via Build Transfer Agreements

(BTA). The proposals for non-emitting dispatchable capacity resources provide battery storage options that include PPAs along with Company-owned resources via BTAs. The ultimate outcome of the RFP process may involve the selection of multiple projects for both renewable and non-emitting dispatchable capacity resources

PGE is proceeding to commercial negotiations with projects on the final shortlist and has requested that the OPUC acknowledge the RFP final shortlist by November 19, 2024.

2025 General Rate Case

PGE and parties continue to work through the 2025 General Rate Case as regulatory review is expected to continue throughout 2024. A final order is expected to be issued by the OPUC in December 2024, for new customer prices effective January 1, 2025

Number One Voluntary Renewable Energy Program

For the 15th year, PGE's voluntary renewable energy program, Green Future, was ranked number one by the U.S. Department of Energy's National Renewable Energy Laboratory for the largest participation of business and residential customers in a renewables program of any electric utility in the U.S.

Quarterly Dividend

As previously announced, on October 18, 2024, the board of directors of Portland General Electric Company approved a quarterly common stock dividend of \$0.50 per share. The quarterly dividend is payable on or before January 15, 2025 to shareholders of record at the close of business on December 24, 2024.

2024 Earnings Guidance

PGE is narrowing its estimate for full-year 2024 adjusted earnings guidance from \$2.98 to \$3.18 to a revised range of between \$3.08 and \$3.18 per diluted share based on the following assumptions:

- Exclusion of the impacts of the January 2024 winter storm, including non-deferrable Reliability Contingency Event (RCE) costs;
- An increase in energy deliveries of 2% to 3%, weather adjusted;
- Normal temperatures in its utility service territory;
- Hydro conditions for the year that reflect current estimates;
- Wind generation based on five years of historical levels or forecast studies when historical data is not available:
- Normal thermal plant operations;
- Revised operating and maintenance expense from between \$800 and \$825 million to between \$820 million and \$845 million, which includes \$17 million from the release of the January 2024 storm deferral. This range includes approximately \$150 million of wildfire, vegetation management, deferral amortization and other expenses that are offset in other income statement lines; Depreciation and amortization expense between \$475 million and \$525 million;
- Effective tax rate of 10% to 15%;
- Cash from operations of \$700 to \$800 million;
- Capital expenditures of \$1,285 million; and
- Average construction work in progress balance of \$710 million.

Third Quarter 2024 Earnings Call and Webcast — October 25, 2024

PGE will host a conference call with financial analysts and investors on Friday, October 25, 2024, at 11 a.m. ET. The conference call will be webcast live on the PGE website at investors.portlandgeneral.com. A webcast replay will also be available on PGE's investor website "Events & Presentations" page beginning at 2 p.m. ET on October 25, 2024.

Maria Pope, President and CEO; Joe Trpik, Senior Vice President of Finance and CFO; and Nick White, Manager of Investor Relations, will participate in the call. Management will respond to questions following formal comments

The attached unaudited condensed consolidated statements of income and comprehensive income, balance sheets and statements of cash flows, as well as the supplemental operating statistics, are an integral part of this earnings release.

Non-GAAP Financial Measures

This press release contains certain non-GAAP measures, such as adjusted earnings guidance. These non-GAAP financial measures exclude significant items that are generally not related to our ongoing business activities, are infrequent in nature, or both. PGE believes that excluding the effects of these items provides a meaningful representation of the Company's comparative earnings per share and enables investors to evaluate the Company's ongoing operating financial performance. Management utilizes non-GAAP measures to assess the Company's current and forecasted performance, and for communications with shareholders, analysts and investors. Non-GAAP financial measures are supplementary information that should be considered in addition to, but not as a substitute for, the information prepared in accordance with GAAP

Due to the forward-looking nature of PGE's non-GAAP adjusted earnings guidance, and the inherently unpredictable nature of items and events which could lead to the recognition of non-GAAP adjustments (such as, but not limited to, regulatory disallowances or extreme weather events), management is unable to estimate the occurrence or value of specific items requiring adjustment for future periods, which could potentially impact the Company's GAAP earnings. Therefore, management cannot provide a reconciliation of non-GAAP adjusted earnings per share guidance to the most comparable GAAP financial measure without unreasonable effort. For the same reasons, management is unable to address the probable significance of unavailable information.

###

About Portland General Electric Company

Portland General Electric (NYSE: POR) is an integrated energy company that generates, transmits and distributes electricity to over 930,000 customers with a service area population of approximately 1.9 million Oregonians. For more than 130 years, Portland General Electric (PGE) has been powering social progress, delivering safe, affordable, reliable and increasingly clean electricity while working to transform energy systems to meet evolving customer needs. PGE customers have set the standard for prioritizing clean energy with the No. 1 voluntary renewable energy program in the country. PGE was ranked the No. 1 utility in the 2024 Forrester U.S. Customer Experience Index and is committed to reducing emissions from its retail power supply by 80% by 2030 and 100% by 2040. PGE is recognized by the Bloomberg Gender-Equality Index for the company's commitment to creating a more equal, inclusive workplace. In 2023, PGE employees, retirees and the PGE Foundation donated nearly \$4.6 million and volunteered over 23,000 volunteer hours to more than 400 nonprofit organizations. For more information visit www.PortlandGeneral.com/news.

Safe Harbor Statement

Statements in this press release that relate to future plans, objectives, expectations, performance, events and the like may constitute "forward-looking statements" within the meaning of the Private Securities Litigation Reform Act of 1995, Section 27A of the Securities Act of 1933, as amended, and Section 21E of the Securities Exchange Act of 1934, as amended. These forward-looking statements represent our estimates and assumptions as of the date of this report. The Company assumes no obligation to update or revise any forward-looking statement as a result of new information, future events or other factors.

Forward-looking statements include statements regarding the Company's full-year earnings guidance (including assumptions and expectations regarding annual retail deliveries, average hydro conditions, wind generation, normal

thermal plant operations, operating and maintenance expense and depreciation and amortization expense) as well as other statements containing words such as "anticipates," "assumptions," "based on," "believes," "conditioned upon," "considers," "could," "estimates," "expects," "forecast," "goals," "intends," "needs," "plans," "predicts," "projects," "promises," "seeks," "should," "subject to," "targets," "will continue," "will likely result," or similar expressions.

Investors are cautioned that any such forward-looking statements are subject to risks and uncertainties, including, without limitation; the timing or outcome of various legal and regulatory actions; changing customer expectations and choices that may reduce demand for electricity; the sale of excess energy during periods of low demand or low wholesale market prices; operational risks relating to the Company's generation and battery storage facilities, including hydro conditions, wind conditions, disruption of transmission and distribution, disruption of fuel supply, and unscheduled plant outages, which may result in unanticipated operating, maintenance and repair costs, as well as replacement power costs; delays in the supply chain and increased supply costs (including application of tariffs impacting solar module imports), failure to complete capital projects on schedule or within budget, failure of counterparties to perform under agreement, or the abandonment of capital projects, which could result in the Company's inability to recover project costs, or impact our competitive position, market share, revenues and project margins in material ways; default or nonperformance of counterparties from whom PGE purchases capacity or energy, which require the purchase of replacement power and renewable attributes at increased costs; complications arising from PGE's jointly-owned plant, including ownership changes, regulatory outcomes or operational failures; changes in, and compliance with, environmental laws and regulations, including those that govern emissions from thermal power plants; changes in weather, hydroelectric and energy market conditions, which could affect the availability, cost and required collateral for purchased power and fuel; changes in the availability and price of wholesale power and fuels; changes in customer growth, or demographic patterns, including changes in load resulting in future transmission constraints, in PGE's service territory; changes in capital and credit market conditions, including volatility of equity markets as well as changes in PGE's credit ratings and outlook on such credit ratings, reductions in demand for investment-grade commercial paper or interest rates, which could affect the access to and availability or cost of capital and result in delay or cancellation of capital projects or execution of the Company's strategic plan as currently envisioned; general economic and financial market conditions, including inflation; the effects of climate change, whether global or local in nature; unseasonable or severe weather conditions, wildfires, and other natural phenomena and natural disasters that could result in operational disruptions, unanticipated restoration costs, third party liability or that may affect energy costs or consumption; the effectiveness of PGE's risk management policies and procedures; PGE's ability to effectively implement Public Safety Power Shutoffs (PSPS) and de-energize its system in the event of heightened wildfire risk; cybersecurity attacks, data security breaches, physical attacks and security breaches, or other malicious acts against the Company or against Company vendors, which could disrupt operations, require significant expenditures, or result in claims against the Company; employee workforce factors, including potential strikes, work stoppages, transitions in senior management, and the ability to recruit and retain key employees and other talent and turnover due to macroeconomic trends; widespread health emergencies or outbreaks of infectious diseases, which may affect our financial position, results of operations and cash flows; failure to achieve the Company's greenhouse gas emission goals or being perceived to have either failed to act responsibly with respect to the environment or effectively responded to legislative requirements concerning greenhouse gas emission reductions; social attitudes regarding the electric utility and power industries; political and economic conditions; acts of war or terrorism; changes in financial or regulatory accounting principles or policies imposed by governing bodies; new federal, state, and local laws that could have adverse effects on operating results; and risks and uncertainties related to generation and transmission projects, including, but not limited to, regulatory processes, transmission capabilities, system interconnections, permitting and construction delays, legislative uncertainty, inflationary impacts, supply costs and supply chain constraints. As a result, actual results may differ materially from those projected in the forward-looking statements.

Risks and uncertainties to which the Company are subject are further discussed in the reports that the Company has filed with the United States Securities and Exchange Commission (SEC). These reports are available through the EDGAR system free-of-charge on the SEC's website, www.sec.gov and on the Company's website, investors.portlandgeneral.com. Investors should not rely unduly on any forward-looking statements.

PORTLAND GENERAL ELECTRIC COMPANY AND SUBSIDIARIES CONDENSED CONSOLIDATED STATEMENTS OF INCOME AND COMPREHENSIVE INCOME (Dollars in millions, except per share amounts) (Unaudited)

	Three Months Er	Three Months Ended September 30, Nine Months Ended September 30,		
	2024	2024 2023 2024 2023		
Revenues:				
Revenues, net	\$ 942	\$ 801	\$ 2,643	\$ 2,192
Alternative revenue programs, net of amortization	(13)) 1	(27)	6
Total revenues	929	802	2,616	2,198
Operating expenses:				
Purchased power and fuel	380	386	1,060	910
Generation, transmission and distribution	131	85	337	279
Administrative and other	102	89	294	262
Depreciation and amortization	126	116	369	340
Taxes other than income taxes	44	41	132	124
Total operating expenses	783	717	2,192	1,915
Income from operations	146	85	424	283
Interest expense, net	53	42	156	127
Other income:				
Allowance for equity funds used during construction	6	5	17	12
Miscellaneous income, net	6	5	21	22
Other income, net	12	10	38	34
Income before income tax expense	105	53	306	190
Income tax expense	11	6	31	30
Net income	94	47	275	160
Other comprehensive income	(1			1
Net income and Comprehensive income	\$ 93	\$ 47	\$ 275	\$ 161
Weighted-average common shares outstanding (in thousands):				
Basic	103,845	100,849	102,730	96,625
Diluted	104,338	101,103	102,958	96,830
Earnings per share:				
Basic	\$ 0.91	\$ 0.47	\$ 2.68	\$ 1.65
Diluted	\$ 0.90	\$ 0.46	\$ 2.67	\$ 1.65

PORTLAND GENERAL ELECTRIC COMPANY AND SUBSIDIARIES CONDENSED CONSOLIDATED BALANCE SHEETS (Dollars in millions) (Unaudited)

		September 30, 2024	Decei	mber 31, 2023
<u>ASSETS</u>				
Current assets:				
Cash and cash equivalents	\$	35	\$	5
Accounts receivable, net		459		414
Inventories		115		113
Regulatory assets—current		185		221
Other current assets		156		182
Total current assets		950		935
Electric utility plant, net	_	10,075		9,546
Regulatory assets—noncurrent		619		492
Nuclear decommissioning trust		35		31
Non-qualified benefit plan trust		36		35
Other noncurrent assets		166		169
Total assets	\$	11,881	\$	11,208
	—			

PORTLAND GENERAL ELECTRIC COMPANY AND SUBSIDIARIES CONDENSED CONSOLIDATED BALANCE SHEETS, continued (Dollars in millions) (Unaudited)

	Septe	ember 30, 2024	De	cember 31, 2023
LIABILITIES AND SHAREHOLDERS' EQUITY				
Current liabilities:				
Accounts payable	\$	351	\$	347
Liabilities from price risk management activities—current		114		164
Short-term debt		_		146
Current portion of long-term debt		80		80
Current portion of finance lease obligation		26		20
Accrued expenses and other current liabilities		401		355
Total current liabilities		972		1,112
Long-term debt, net of current portion		4,354		3,905
Regulatory liabilities—noncurrent		1,413		1,398
Deferred income taxes		552		488
Unfunded status of pension and postretirement plans		161		172
Liabilities from price risk management activities—noncurrent		74		75
Asset retirement obligations		273		272
Non-qualified benefit plan liabilities		76		79
Finance lease obligations, net of current portion		279		289
Other noncurrent liabilities		97		99
Total liabilities	·	8,251		7,889
Commitments and contingencies				
Shareholders' Equity:				
Preferred stock, no par value, 30,000,000 shares authorized; none issued and outstanding as of September 30, 2024 and December 31, 2023		_		_
Common stock, no par value, 160,000,000 shares authorized; 105,455,590 and 101,159,609 shares issued and outstanding as of September 30, 2024 and December 31, 2023, respectively		1,938		1,750
Accumulated other comprehensive loss		(5)		(5)
Retained earnings		1,697		1,574
Total shareholders' equity		3,630		3,319
Total liabilities and shareholders' equity	\$	11,881	\$	11,208

PORTLAND GENERAL ELECTRIC COMPANY AND SUBSIDIARIES CONDENSED CONSOLIDATED STATEMENTS OF CASH FLOWS (In millions) (Unaudited)

	Nine Months Ended September 30,		
	2024 2023		
\$	275 \$	160	
	369	340	
	18	(3)	
	4	4	
	(17)	(12)	
	27	(6)	
	(130)	10	
	(16)	17	
	31	_	
	59	46	
	(64)	23	
	(2)	(14)	
	1	87	
	67	(181)	
	2	(133)	
	28	20	
	(44)	(27)	
· ·	608	331	
		2024 \$ 275 \$ 369 18 4 (17) 27 (130) (16) 31 59 (64) (2) 1 67 2 28 (44)	

PORTLAND GENERAL ELECTRIC COMPANY AND SUBSIDIARIES CONDENSED CONSOLIDATED STATEMENTS OF CASH FLOWS, continued (In millions) (Unaudited)

	(Cinadantea)					
		Nine Months Ended September 30,			30,	
			2024 2023			
Cash flows from investing activities:		-				
Capital expenditures		\$	(876)	\$	(931)	
Sales of Nuclear decommissioning trust securities			_		1	
Purchases of Nuclear decommissioning trust securities			(4)		(1)	
Proceeds from sale of properties			_		2	
Other, net			(20)		(3)	
Net cash used in investing activities			(900)		(932)	
Cash flows from financing activities:						
Proceeds from issuance of common stock			178		485	
Proceeds from issuance of long-term debt			450		400	
Payments on long-term debt			_		(260)	
Issuance (maturities) of commercial paper, net			(146)		_	
Dividends paid			(148)		(131)	
Other			(12)		(11)	
Net cash provided by financing activities		' <u>-</u>	322		483	
Change in cash and cash equivalents		' <u>-</u>	30		(118)	
Cash and cash equivalents, beginning of period			5		165	
Cash and cash equivalents, end of period		\$	35	\$	47	
Supplemental cash flow information is as follows:						
Cash paid for interest, net of amounts capitalized		\$	121	\$	91	
Cash paid (received) for income taxes, net			(14)		25	

PORTLAND GENERAL ELECTRIC COMPANY AND SUBSIDIARIES SUPPLEMENTAL OPERATING STATISTICS (Unaudited)

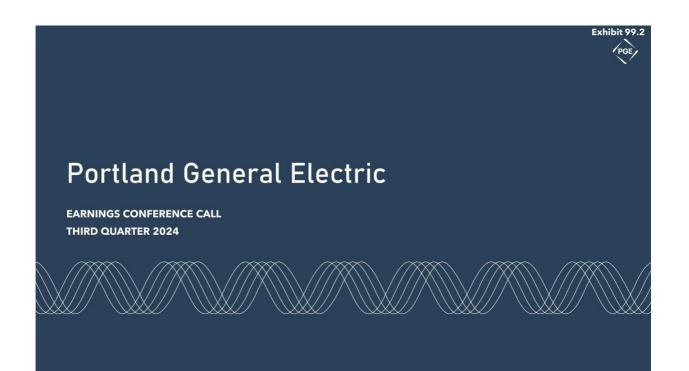
	Nine Months Ended September 30,				
	 2024		•	2023	
Revenues (dollars in millions):					
Retail:					
Residential	\$ 1,078	41 %	\$	942	43 %
Commercial	690	27		606	27
Industrial	321	12		258	12
Direct Access	 22	1		20	1
Subtotal Retail	2,111	81		1,826	83
Alternative revenue programs, net of amortization	(27)	(1)		6	_
Other accrued revenues, net	10	_		(2)	_
Total retail revenues	 2,094	80		1,830	83
Wholesale revenues	467	18		323	15
Other operating revenues	 55	2		45	2
Total revenues	\$ 2,616	100 %	\$	2,198	100 %
Energy deliveries (MWhs in thousands):					
Retail:					
Residential	5,720	24 %		5,949	28 %
Commercial	4,917	20		4,995	23
Industrial	3,715	16		3,380	16
Subtotal	 14,352	60		14,324	67
Direct access:					
Commercial	390	2		442	2
Industrial	1,385	6		1,307	6
Subtotal	1,775	8		1,749	8
Total retail energy deliveries	16,127	68		16,073	75
Wholesale energy deliveries	7,652	32		5,295	25
Total energy deliveries	23,779	100 %		21,368	100 %
Average number of retail customers:					
Residential	828,067	88 %		814,773	88 %
Commercial	113,330	12		112,210	12
Industrial	206	_		195	_
Direct access	500	_		538	_
Total	 942,103	100 %		927,716	100 %

PORTLAND GENERAL ELECTRIC COMPANY AND SUBSIDIARIES SUPPLEMENTAL OPERATING STATISTICS, continued (Unaudited)

	N	ine Months Ended Sep	otember 30,	
	2024		2023	
Sources of energy (MWhs in thousands):				
Generation:				
Thermal:				
Natural gas	7,989	35 %	7,746	38 %
Coal	1,331	6	1,629	8
Total thermal	9,320	41	9,375	46
Hydro	956	4	865	4
Wind	2,315	10	1,644	8
Total generation	12,591	55	11,884	58
Purchased power:				
Hydro	5,088	22	3,622	18
Wind	1,072	5	699	3
Solar	932	4	935	4
Natural Gas	94	_	145	1
Waste, Wood, and Landfill Gas	132	1	116	1
Source not specified	3,083	13	3,056	15
Total purchased power	10,401	45	8,573	42
Total system load	22,992	100 %	20,457	100 %
Less: wholesale sales	(7,652)		(5,295)	·
Retail load requirement	15,340		15,162	

The following table indicates the number of heating degree-days for the three and nine months ended September 30, 2024 and 2023, along with 15-year averages based on weather data provided by the National Weather Service, as measured at Portland International Airport:

···						
	Heating Degree-days Cooling Degree-days					
	2024	2023	Avg.	2024	2023	Avg.
First Quarter	1,755	1,927	1,838	_	_	_
Second Quarter	547	554	608	108	195	108
July			6	300	269	201
August	4	1	4	224	327	227
September	32	44	52	119	91	86
Third Quarter	36	45	62	643	687	514
Year-to-date	2,338	2,526	2,508	751	882	622
(Decrease) increase from the 15-year average	(7)%	1 %		21 %	42 %	



Cautionary statement Information Current as of October 25, 2024



Information Current as of October 23, 2024 Except as expressly noted, the information in this presentation is current as of October 25, 2024 - the date on which PGE filed its Quarterly Report on Form 10-Q for the quarter ended September 30, 2024 - and should not be relied upon as being current as of any subsequent date. PGE undertakes no duty to update this presentation, except as may be required by law

Statements in this presentation that relate to future plans, objectives, expectations, performance, events and the like may constitute "forward-looking statements" within the meaning of the Private Securities Litigation Reform Act of 1995, Section 27A of the Securities Act of 1933, as amended, and Section 21E of the Securities Exchange Act of 1934, as amended. These forward-looking statements represent our estimates and assumptions as of the date of this report. The Company assumes no obligation to update or revise any forward-looking statement as a result of new information, future events or other factors.

Forward-looking statements include statements regarding the Company's full-year earnings guidance (including assumptions and expectations regarding annual retail deliveries, average hydro conditions, wind generation, normal thermal plant operations, operating and maintenance expense and depreciation and amortization expense) as well as other statements containing words such as "anticipates," "assumptions," "based on," "believes," "conditioned upon," "considers," "could," "estimates," "expected," "forecast," "goals, "intends," "needs," "plans," "predicts," "projects," "promises," "seeks," "should," "subject to," "targets," "will continue," "will likely result," or similar expressions.

Investors are cautioned that any such forward-looking statements are subject to risks and uncertainties, including, without limitation: the timing or outcome of various legal and regulatory actions; changing customer expectations and choices that may reduce demand for electricity; the sale of excess energy during periods of low demand or low wholesale market prices; operational risks relating to the Company's generation and battery storage facilities, including, bytho conditions, wind conditions, disruption of transmission and distribution, disruption of fuel supply, and unscheduled plant outages, which may result in unanticipated operating, maintenance and repair costs, as well as replacement power costs; delays in the supply chain and increased supply costs (including application of fartifis impacting solar module imports), failure to complete capital projects on schedule or within budget, failure of counterparties to perform under agreement, or the abandonment of capital projects, which could result in the Company's inability to recover project costs, or impact our competitive position, market share, revenues and project margins in material ways; default or nonperformance of counterparties from whom PGE purchases capacity or energy, which require the purchase of replacement power and renewable attributes at increased costs; complications arising from PGE's jointly-owned plant, including ownership changes, regulatory outcomes or operational failures; changes in, and project margins in material laws and regulations, including these that governe emissions from Hermal power plants; changes in wealther, hydroelectric and energy market conditions, which could affect the availability, cost and required collateral for purchased power and fuel; changes in the availability and price of wholesale power and fuels; changes in customer growth, or demographic patterns, including changes in load resulting in future transmission constraints, in PGE's service territory; changes in capital and result in delay or cancellation o

Risks and uncertainties to which the Company are subject are further discussed in the reports that the Company has filed with the United States Securities and Exchange Commission (SEC). These reports are available through the EDGAR system free-of-charge on the SEC's website, www.sec.gov and on the Company's website, investors.portlandgeneral.com. Investors should not rely unduly on any forward-looking statements.

Topics for today's call



Maria Pope, President and CEO

- Financial and operational results
- · Third quarter highlights

Financial Update

Joe Trpik, Senior VP of Finance and CFO

- Load growth and economy
- Q3 2024 earnings drivers
- Capital investments and resource planning update
- · Liquidity and financing
- 2025 General rate case update





...



Updating


• 2024 adjusted earnings guidance from \$2.98 to \$3.18 to \$3.08 to \$3.18 per diluted share

Reaffirming

- 2024 load growth of 2% to 3%, weather adjusted
- Long-term load growth of 2%, through 2027
- Long-term EPS growth of 5% to 7% off 2022 non-GAAP adjusted base
- 5% to 7% long-term dividend growth (1)

Third quarter 2024 financial results







- (1) The amount and timing of dividends payable and the dividend policy are at the sole discretion of the Portland General Electric Board of Directors and, if declared and paid, dividends may be in amounts that are less than projected

 (2) PGE believes that excluding the effects of the previously disclosed January 2024 storm costs and Boardman revenue requirement refund deferral charge provides a meaningful representation of the Company's comparative earnings and reflects the present operating financial performance (see appendix for important information about non-GAAP measures)

 (3) Tax effects were determined based on the Company's full-year blended federal and state statutory tax rate

 (4) Quarterly values may not sum to 2023 totals due to rounding

 (5) Q4 2024 EPS estimate and 2024 Accounting ROE range calculated based on 2024 earnings guidance of \$3.08 to \$3.18

Q3 highlights and 2024 outlook



Advancing toward a clean energy future

RFP

Filed a final shortlist for the 2023 All-Source RFP, which included projects ranked in two groups, prioritized based on price scoring evaluation

Group A	- 375 MW renewable - 400 MW BESS
Group B	- 885 MW BESS

Load growth

2.5%

2024 year-to-date energy deliveries in total increased **2.5%** from 2023, weather adjusted

9%

2024 year-to-date energy deliveries for the Industrial class increased **9%** from 2023, weather adjusted, driven by continued high-tech and data center growth

Customer programs

#1

For the 15th year, PGE's voluntary renewable energy program, Green Future, was ranked **number one** by the U.S. Department of Energy's National Renewable Energy Laboratory for the largest participation of business and residential customers in a renewables program of any electric utility in the U.S.



PGE is increasingly well positioned to achieve our 5% to 7% long term earnings growth rate We remained focused on customer growth, capital investments and operational discipline





Reliability and resiliency investments

Capital expenditures forecast(1)



Note: Dollar values in millions. Capital expenditures exclude allowance for funds used during construction. These are projections based on assumptions of future investment. Actual amounts expended will depen in various factors and may differ materially from the amounts reflected in this capital expenditure forecast.

1) Values presented do not include in commental prefix injurity materials for this USE PSE value.

Liquidity and financing



Total Liquidity: \$1,023 million




Ratings	S&P	Moody's
Senior Secured	А	A1
Senior Unsecured	BBB+	А3
Commercial Paper	A-2	P-2
Outlook	Stable	Negative

Actual and expected 2024 debt financings (dollars in millions)	Q1	Q2	Q3	Q4
Long-term debt	\$450			\$300

Estimated equity financings (dollars in millions)	2024 - 2026	
Base equity	~\$300/year	
Equity for potential RFP ownership	Financed in line with 50/50 capital structure	

ATM Programs

- Priced \$300 million $^{(1)}$ of the current ATM facility to meet 2024 base equity needs, with \$178 million settled to date
- Entered into a new ATM facility for up to \$400 million $^{(2)}$ to support future base and potential RFP ownership equity needs
- PGE entered into an at-the-market offering program in the second quarter of 2023. In March 2024, the Company issued 1,714,972 shares pursuant to the agreements and received net proceeds of \$78 million. In 2024, PGE entered into additional forward sale agreements with forward counterparties, exhausting the \$300 million facility. In the third quarter of 2024, the Company issued 2,351,070 shares pursuant to the agreements and received net proceeds of \$100 million. The Company could have physically settled the remaining amount by delivering 2,788,43 shares in exchange for cash of \$118 million as of September 30, 2024. Any proceeds from the issuances of common stock will be used for general corporate purposes and investments in rerewables and non-emitting dispartable capacity.
 On July 26, 2024, PGE entered into an equity distribution agreement under which it could sell up to \$400 million of its common stock through at the market offering programs. The Company has not yet transacted under this program. Any proceeds from the issuances of common stock will be used for general corporate purposes and investments in rerewables and non-emitting dispatchable capacity.



Non-GAAP financial measures



This presentation contains certain non-GAAP measures, such as adjusted earnings, adjusted EPS and adjusted earnings guidance. These non-GAAP financial measures exclude significant items that are generally not related to our ongoing business activities, are infrequent in nature, or both. PGE believes that excluding the effects of these items provides a meaningful representation of the Company's comparative earnings per share and enables investors to evaluate the Company's ongoing operating financial performance. Management utilizes non-GAAP measures to assess the Company's current and forecasted performance, and for communications with shareholders, analysts and investors. Non-GAAP financial measures are supplementary information that should be considered in addition to, but not as a substitute for, the information prepared in accordance with GAAP.

Items in the periods presented, which PGE believes impact the comparability of comparative earnings and do not represent ongoing operating financial performance, include the following:

- 2024: Non-deferrable Reliability Contingency Event (RCE) costs resulting from the January 2024 winter storm
- 2023: Boardman revenue requirement settlement charge associated with the year ended 2020, resulting from the OPUC's 2022 GRC Final Order

Due to the forward-looking nature of PGE's non-GAAP adjusted earnings guidance, and the inherently unpredictable nature of items and events which could lead to the recognition of non-GAAP adjustments (such as, but not limited to, regulatory disallowances or extreme weather events), management is unable to estimate the occurrence or value of specific items requiring adjustment for future periods, which could potentially impact the Company's GAAP earnings. Therefore, management cannot provide a reconciliation of non-GAAP adjusted earnings per share guidance to the most comparable GAAP financial measure without unreasonable effort. For the same reasons, management is unable to address the probable significance of unavailable information.

PGE's reconciliation of non-GAAP earnings for the three months ended March 31, 2024, the nine months ended September 30, 2024, the three months ended June 30, 2023, and the year ended December 31, 2023 are on the following slide.

10

Non-GAAP financial measures



Non-GAAP Earnings Reconciliation for the three months ended March 31, 2024			
(Dollars in millions, except EPS)	Net Income	Diluted EPS	
GAAP as reported for the three months ended March 31, 2024	\$109	\$1.08	
Exclusion of January 2024 storm costs	19	0.18	
Tax effect (1)	(5)	(0.05)	
Non-GAAP as reported for the three months ended March 31 2024	\$123	\$1.21	

Non-GAAP Earnings Reconciliation for the nine months ended September 30, 2024			
(Dollars in millions, except EPS)	Net Income	Diluted EPS	
GAAP as reported for the nine months ended September 30, 2024	\$275	\$2.67	
Exclusion of January 2024 storm costs	19	0.18	
Tax effect (1)	(5)	(0.05)	
Non-GAAP as reported for the nine months ended September 30, 2024	\$289	\$2.80	

(Dollars in millions, except EPS)	Net Income	Diluted EPS
GAAP as reported for the three months ended June 30, 2023	\$39	\$0.39
Exclusion of Boardman revenue requirement settlement charge	7	0.07
Tax effect (1)	(2)	(0.02
Non-GAAP as reported for the three months ended June 30, 2023	\$44	\$0.44

Non-GAAP Earnings Reconciliation for the year ended December 31, 2023			
(Dollars in millions, except EPS)	Net Income	Diluted EPS	
GAAP as reported for the year ended December 31, 2023	\$228	\$2.33	
Exclusion of Boardman revenue requirement settlement charge	7	0.07	
Tax effect (1)	(2)	(0.02)	
Non-GAAP as reported for the year ended December 31, 2023	\$233	\$2.38	

1) Tax effects were determined based on the Company's full-year blended federal and state statutory tax rate

1.1